

AKT1 mouse monoclonal antibody

Catalog:	MB4340	Host:	Mouse	Reacti	vity:	Human, Dog, Rat, Monkey, Mouse
BackGrou	nd:			DATA:		
The serine-threonine protein kinase encoded by the AKT1				Hej	iG2 HeLa sv	rrz A549 COS7 Jurkat MDCK PC12 MCF7
gene is catalytically inactive in serum-starved primary				158-		
and immortalized fibroblasts. AKT1 and the related				106 - 79 -		
AKT2 are activated by platelet-derived growth factor.				18-	-	

AKT2 are activated by platelet-derived growth factor. The activation is rapid and specific, and it is abrogated by mutations in the pleckstrin homology domain of AKT1. It was shown that the activation occurs through phosphatidylinositol 3-kinase. In the developing nervous system AKT is a critical mediator of growth factor-induced neuronal survival. Survival factors can suppress apoptosis in a transcription-independent manner by activating the serine/threonine kinase AKT1, which then phosphorylates and inactivates components of the apoptotic machinery. Multiple alternatively spliced transcript variants have been found for this gene. [provided by RefSeq]

Product:

1mg/ml in PBS with 0.02% sodium azide, 50% glycerol, pH7.2

Molecular Weight:

Swiss-Prot:

P31749

Purification&Purity:

The antibody was affinity-purified from mouse ascites fluids or tissue culture supernatant by affinity-chromatography using epitope-specific immunogen and the purity is > 95% (by SDS-PAGE).

Applications:

WB 1:500~2000, IHC 1:150, IF 1:100, FLOW 1:100

Storage&Stability:


Store at 4 °C short term. Aliquot and store at -20 °C long term. Avoid freeze-thaw cycles.

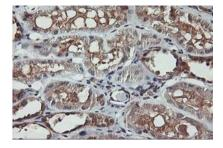
Isotype:

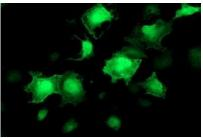
IgG1

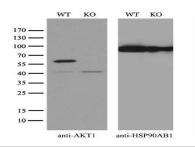
Bioworld Technology, Inc.

Add:	1660 South Highway 100, Suite 500 St. Louis Park,
	MN 55416,USA.
Email:	info@bioworlde.com
Tel:	6123263284
Fax:	6122933841









Note:

For research use only, not for use in diagnostic procedure.

Bioworld technology, co. Ltd. Add: No 9, weidi road Qixia District Nanjing, 210046, P. R. China. Email: info@biogot.com Tel: 0086-025-68037686 0086-025-68035151 Fax:



Bioworld Technology, Inc.

Bioworld Technology, Inc.		Bioworld technology, co. Ltd.		
Add:	1660 South Highway 100, Suite 500 St. Louis Park,	Add: No 9, weidi road Qixia District Nanjing, 21004		
	MN 55416,USA.	P. R. China.		
Email:	info@bioworlde.com	Email: info@biogot.com		
Tel:	6123263284	Tel: 0086-025-68037686		
Fax:	6122933841	Fax: 0086-025-68035151		