

PRODUCT DATA SHEET

Bioworld Technology,Inc.

BAG5 polyclonal antibody

Catalog: BS7862 Host: Rabbit Reactivity: Human, Mouse, Rat

BackGround:

Bag-5 (Bcl-2-associated athanogene 5), also known as Bag family molecular chaperone regulator 5, is a member of the Bag family of proteins and contains four Bag domains. Via their Bag domain, Bag proteins bind with high affinity to the HSC 70/HSP 70 ATPase domain, regulating chaperone activity and apoptosis. Bag-5 is a component of the HSP 70/Parkin complex and acts to inhibit Parkin E3 ubiquitin ligase activity and HSP 70 chaperone activity. In this complex, Bag-5 directly interacts with the ATPase domain of HSP 70 and the N-terminal linker region of Parkin. Bag-5 expression is induced upon dopaminergic neuron injury and functions to sensitize the neurons to injuryinduced cell death. In addition, Bag-5 may be a useful target in therapies for neurodegenerative diseases such as Parkinson's disease which is caused by a mutation in the gene encoding Parkin.

Product:

1mg/ml in PBS with 0.1% Sodium Azide, 50% Glycerol.

Molecular Weight:

~ 51 kDa

Swiss-Prot:

Q9UL15

Purification&Purity:

The antibody was affinity-purified from rabbit antiserum by affinity-chromatography using epitope-specific immunogen and the purity is > 95% (by SDS-PAGE).

Applications:

WB: 1:500~1:2000 IHC: 1:50~1:200

Storage&Stability:

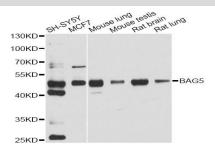
Store at $4 \,\mathrm{C}$ short term. Aliquot and store at $-20 \,\mathrm{C}$ long term. Avoid freeze-thaw cycles.

Specificity:

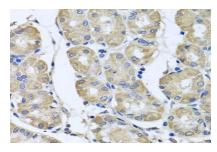
BAG5 polyclonal antibody detects endogenous levels of

BAG5 protein.

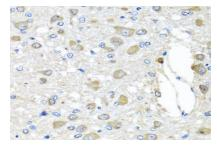
DATA:



Western blot analysis of extracts of various cell lines, using BAG5 antibody.



Immunohistochemistry of paraffin-embedded human stomach using BAG5 antibody.



Immunohistochemistry of paraffin-embedded rat brain using BAG5 antibody.

Note:

For research use only, not for use in diagnostic procedure.

Bioworld Technology, Inc.

Add: 1660 South Highway 100, Suite 500 St. Louis Park,

MN 55416,USA.

Email: info@bioworlde.com

Tel: 6123263284 Fax: 6122933841 Bioworld technology, co. Ltd.

Add: No 9, weidi road Qixia District Nanjing, 210046,

P. R. China.

Email: <u>info@biogot.com</u>
Tel: 0086-025-68037686
Fax: 0086-025-68035151